

Reliable, Secure, Large-scale M2M/IoT Deployment

InRouter900 Series Industrial LTE Router



The IR900 series high industrial grade router is a new generation of 3G/4G wireless VPN router launched by InHand networks for the industrial field. With its comprehensive security and wireless services, it can realize up to 10,000-level equipment networking to provide high-speed data access for equipment information in the true sense.

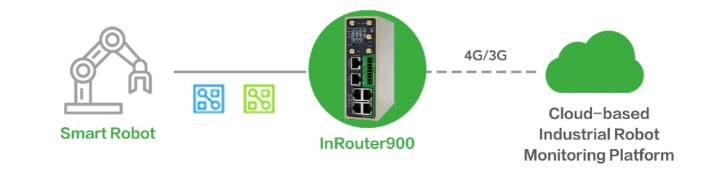
Featuring industrial-grade design, 4G/3G connectivity and intelligent software functions, the InRouter900 is a full-featured LTE router developed for mission critical IIoT applications. With dual SIM, VRRP and VPN, the InRouter900 provides best-in-class reliability and security protection for remote devices, helping enterprise customers to achieve efficient large-scale deployment and management.

The IR900 series router is brilliant in the wave of equipment information construction because of their excellent hardware performance, easy deployment and perfect remote management function.

Application Case

The InRouter900 is ideal for large scale missioncritical industrial applications, such as:

- Smart manufacturing
- Industrial automation
- Smart grid
- Smart Medical
- Smart transportation
- Security
- Oil & Gas
- Industrial Robots
- Field big data
- Agriculture
- Water & Wastewater
- Digital manufacture devices



Features and Advantages

- + Global 4G LTE
- + Multi-carrier certified
- + Large scale deployment
- + Dual SIM redundancy
- + Automatic link detection & recovery
- + VRRP
- + VLAN
- + WLAN
- + GPS
- + Remote management via SNMP and InHand *Device Manager*
- + User experience plan, enjoy efficient and convenient service
- + Ruggedized for harsh environments

• Uninterrupted Internet Access Anytime Anywhere

Provide fast LTE wide area network links to achieve business continuity and wide area network diversity. No matter where the equipment is located, you can choose 3G/4G network with wide global coverage to ensure the interconnection and intercommunication of the equipment. Available with LTE CAT4 (downlink 150Mbps, uplink 50Mbps) and LTE CAT 1 (downlink 10Mbps, uplink 50Mbps), support Wi-Fi (AP/Client).

• Support Large Scale Deployment

Easy remote management via Web, CLI and etc. It is convenient for enterprise network managers to quickly configure thousands of routers and efficiently manage the remote centralized network. Enjoy efficient and convenient services by joining the user experience program. Support RIP, OSPF, BGPv4 for improved efficiency. Dynamic Multipoint VPN (DMVPN) to greatly reduce the workload to configure thousands of remote devices.

Robust Security

VPN: L2TP, IPSec VPN, DMVPN, OpenVPN and CA Network security: Stateful Packet Inspection (SPI), Access Control List (ACL), anti-DoS attack, intrusion protection, attack protection, IP/MAC binding, etc. Device security: AAA (TACACS, Radius local authentication); multi-level user authority

• High Reliability

Redundancy with link backup, VRRP and Dual SIM Automatic Link Detection & Recovery:

- PPP layer: keep connection to operator network, prevent forced hibernation, able to detect stability of dial-up connections

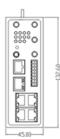
- Network connection: automatic redial when link broken, keep Long Connection
- VPN tunnel: sustain VPN tunnel, to ensure availability of business

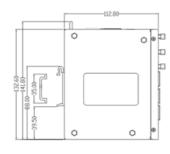
InRouter Auto-recovery: InRouter embeds hardware watchdog, able to automatically recover from various failures, ensure highest level of availability

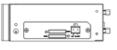
• InHand Network Operation System: INOS 2.0

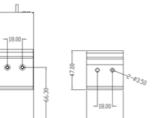
InHand Network Operation System (INOS) has been built as the highly reliable & real-time basis for all network functions, as well as easy-to-use configuration interface via Web, CLI or SNMP. INOS is in modular design, expandable, and adaptable to various M2M/IoT applications.

Dimensions (mm) and Interfaces









9-pin Industrial Terminal Definition							
Pin	Definition	Description					
1	RXD	Serial port RS232 data receiving					
2	TXD	Serial port RS232 data transmitting					
3	GND	Serial port RS232 signal ground					
4	A	Serial port RS485+					
5	В	Serial port RS485-					
6	IN	Digital input signal					
7	COM	Digital input ground					
8	NC	Digital output signal					
9	COM	Digital output ground					



Technical Specifications

IR900 Software Specifications							
Network Interface							
Operator Access	APN, VPDN						
Access Authentication	CHAP/PAP/MS-CHAP/MS-CHAP V2						
Cellular	LTE, WCDMA(HSPA+), EDGE, GPRS						
LAN	ARP, Ethernet						
WAN	Static IP, DHCP, PPPoE						
Protocol							
IP	Ping, Traceroute, DHCP Server/Relay/Client, DNS Relay, Dynamic DNS, Telnet, SSH, HTTP, HTTPS, TFTP, STFP						
IP Routing	Static Routing, RIP, OSPF, IGMP Proxy, BGP V4						
Security							
	Stateful Packet Inspection (SPI), Anti-DoS Attack						
Firewall	Filtering Multicast/Ping package, Access Control List (ACL)						
	NAT, PAT, DMZ, Port Mapping, Virtual Server						
Multi Level Authority	Two level authority: Full Authority and Read-Only User						
AAA	Local Authentication, Radius, TACACS+, LDAP						
CA Certificate	PEM, PKCS12, SCEP						
Data Security	IPsec VPN, L2TP, PPTP, GRE, OPENVPN, DMVPN, CA						
Others	Anti-ARP, DMZ, MAC Filtering						
Reliability							
Link Backup	Floating Route, WAN Link Backup						
Auto-Recover	Various Heartbeat Package, Automatic Recover from Failure						
Watchdog	Self-diagnostic, Automatic Recover from Failure						
GPS	Port						
Support GPS	Support VLAN and Port Mirroring						
QoS							
Bandwidth	Limiting maximum bandwidth						
Data Priority	Support Protocol-based data control						
WLAN							
Standard	IEEE 802.11b/g/n						
Security	WPA/WPA2, WPA-PSK, Support Open System, Shared KeyWEF TKIP/AES Encryption						
Mode	Support both AP and Client Mode						
Intelligence							
DTU	TCP, UDP transparent transmission, TCP Server, DC						
Bridge	101-104, Modbus RTU -Modbus TCP						
Net Management							
Configuration	Configure via HTPP, HTTPS, Serial Port, Telnet, SSH						
Firmware Upgrade	WEB, Serial Port, TFTP, FTP, SFTP server, Device Manager						
Log	Local sys log, remote lot, export log via Serial Port Important Log Backup in Flash Memory						
SMS	SMS to Inquiry Status, Reboot						
On-Demand Dial Up	Activate by data, Activate by SMS, Scheduled Online/Offline						
SNMP	SNMP v1/v2c/v3, InHand MIBs						
DM	Remote management via InHand Device Manager (DM)						
AAA	Local/Radius/TACACS+/LDAP						
Multilevel Authority	Multiple Levels of User Authority						
Diagnostic	Ping, Traceroute, Snifffer						

IR900 Hardware S	Specifications						
Item	IR912	IR915					
Hardware							
CPU	ARM Cortex-A8 600MHz	ARM Cortex-A8 600MHz					
Memory	128MB	128MB					
FLASH	128MB	128MB					
Interface	ļ						
Ethernet Ports	2* 10/100Mbps, WAN/ LAN	5*10/100Mbps, WAN/LAN; support VLAN					
Serial Port	N/A	2 Serial: RS232 x1, RS485 x1 RS-232 signal: TXD, RXD, GND RS-485 signal: A, B, GND ESD Protection: 15KV					
Console	RS-232 x1, RJ45 Serial Port	SIM Holder	2 Push-type SIM Card Holders				
Reset	Pinhole Reset Button	Ground Terminal	Spport				
Wi-Fi	N/A	Optional 802.11b/g/n					
Antenna	3G/4G: SMA Female Connector x 2	3G/4G: SMA Female Connector x 2, WLAN RP-SMA x 1					
DI/DO (IR915 only)	N/A	1*DI, galvanic isolation, Status "1":+10~+30V Status "0":-30~+3V" 1 relay output, 2A@30VDC					
GPS (optional)	N/A	GPS: SMA x 1					
Mechanical							
Installation	Din-ail, wall mount	IP Level	IP30				
Cooling	Fanless	Housing	Metal				
Dimensions	132.6 x 112.8 x 45mm	Clock	Embedded RTC				
Weight	IR912: 565	IR915: 590					
Power		8					
Power Supply	DC12-48V,	Interface	2-pin 5.08mm industrial				
Standby	100mA@24V(HSPA+)	IR915: 160mA	@24V(HSPA+)				
Working	150mA@24V(HSAP+)	IR915: 220mA@24V(HSPA+)					
Peak	180mA@24V(HSPA+)	IR915: 230mA	@24V(HSPA+)				
Wi-Fi Transmit Po	wer						
Transmit 8 Power 8	02.11b:13dBm +/-2dBm(11Mbps) 02.11g:13dBm +/-2dBm(54Mbps) 02.11n@2.4GHz:13dBm +/-2dBm(HT20 MCS7) 02.11n@2.4GHz:13dBm +/-2dBm(HT40 MCS7)						
Environment							
Storage	-40 ~ 85°C	Working	-25 ~ 70°C				
Humidity	5 ~ 95% (non-condensin	.ii					
Indicators							
LED	POWER, STATUS, WARN, ERROR, MODEM, SIM, VPN, Signal						
EMC							
ESD	EN61000-4-2, level 4	RFI	EN61000-4-3, level 4				
EFT	EN61000-4-4, level 4	Surge	EN61000-4-5, level 3				
Conducted Disturbances	EN61000-4-6,level 4	Oscillatory Wave EN61000-4-12,level 4					
Frequency Magnetic Field	EN61000-4-8, horizontal/vertical 400A/m (>level 4)						
Mechanical		•					
Shock	IEC60068-2-27	Vibration	IEC60068-2-6				
Free Fall	IEC60068-2-32						
Approvals and Co	mpliance						
CE, FCC, UL, PT	CRB, CCC, Verizon, AT&T,	E-MARK, IC, IM	DA. RCM				

Ordering Information

	Part Number Code : IR91X- <n1>-<wmnn>-<w>-S-<gps></gps></w></wmnn></n1>							
Part Number	<n1>: Module</n1>	Region (Operator)	<wmnn>: Cellular Networks</wmnn>	<w na="">: WLAN (IR915 only)</w>	S: Serial Port (IR915 only)	<g na="">:GPS (IR915 only)</g>		
IR912L-TL00 IR915L-TL00- <w>-S-<gps></gps></w>	L: 4G LTE (LTE CAT4)	China	LTE-FDD Band 1/3/5/8 LTE-TDD Band 38/39/40/41 HSPA+/UMTS Band 1/5/8/9 EDGE/GPRS/GSM 900/1800MHz	W: Wi-Fi <na>: No Wi-Fi</na>	S: RS232 RS485	G: GPS <na>: No GPS</na>		
IR912L-FH20 IR915L-FH20- <w>-S-<gps></gps></w>	L: 4G LTE (LTE CAT4)	EMEA & APAC	LTE-FDD Band 1/2/3/5/7/8/20 UMTS/HSPA+ Band 1/2/5/8 EDGE/GPRS/GSM 850/900/1800/1900MHz	W: Wi-Fi <na>: No Wi-Fi</na>	S: RS232 RS485	G: GPS <na>: No GPS</na>		
IR912L-FS18 IR915L-FS18- <w>-S-<gps></gps></w>	L: 4G LTE (LTE CAT3)	North America (AT&T)	LTE-FDD Band 2/4/5/17 UMTS(HSPA+) Band 2/4/5 EDGE/GPRS/GSM 850/900/1800/1900MHz	W: Wi-Fi <na>: No Wi-Fi</na>	S: RS232 RS485	G: GPS <na>: No GPS</na>		
IR912L-FQ39 IR915L-FQ39- <w>-S-<gps></gps></w>	L: 4G LTE (LTE CAT6)	North America (T- Mobile, Verizon, AT&T)	LTE-FDD Band 2/4/5/7/12/13/25/26/29/30/66 WCDMA Band 2/4/5	W: Wi-Fi <na>: No Wi-Fi</na>	S: RS232 RS485	G: GPS <na>: No GPS</na>		
IR912L-FQ58 IR915L-FQ58- <w>-S-<gps></gps></w>	L: 4G LTE	EMEA & APAC	LTE-FDD Band 1/3/7/8/20 LTE-TDD Band 38/B40/B41 WCDMA Band 1/8 GSM Band 3/8	W: Wi-Fi <na>: No Wi-Fi</na>	S: RS232 RS485	G: GPS <na>: No GPS</na>		
IR912L-FQ78 IR915L-FQ78- <w>-S-<gps></gps></w>	L: 4G LTE (LTE CAT4)	Australia & South America	LTE-FDD Band 1/2/3/4/5/7/8/28 LTE-TDD Band 40 WCDMA Band 1/2/5/8 GSM Band 2/3/5/8	W: Wi-Fi <na>: No Wi-Fi</na>	S: RS232 RS485	G: GPS <na>: No GPS</na>		
IR912L-TL01	L: 4G LTE (LTE CAT4)	China	LTE-FDD Band 1/3/5/8 LTE-TDD Band 34/38/39/40/41 TD-SCDMA Band 34/39 WCDMA Band 1/8 CDMA/EVDO BC0 GSM Band 3/8	W: Wi-Fi <na>: No Wi-Fi</na>	S: RS232 RS485	G: GPS <na>: No GPS</na>		
IR915P-EN00- <w>-S-<gps></gps></w>	P: No 3G/4G	Global	No 3G/4G	W: Wi-Fi <na>: No Wi-Fi</na>	S: RS232 RS485	G: GPS <na>: No GPS</na>		
Example		GPS: 5x ETH, VPN, HSPA- TH, FDD, HSPA+/WCDM/	⊧, WLAN, RS-232&RS-485, I/O VGPRS					

About Us

InHand Networks is a global leader of Industrial IoT, with a record of tremendous success following groundbreaking innovation since our inception in 2001.

InHand serves world-class partners and customers with industrial M2M routers, gateways, industrial Ethernet switches, rugged computers and IoT management platforms. We provide IoT solutions for various vertical markets including Smart Grid, Industrial Automation, Remote Machine Monitoring, Smart Vending, Smart City, Retail and more.

Proudly bearing the marks of both Rockwell Automation Encompass Product Partner in Asia-Pacific and Schneider Electric CAPP Technology Partner, InHand Networks defines industrial innovation and reliability.



3900 Jermantown Rd., Suite 150, Fairfax, VA 22030 USA T: +1 (703) 348-2988 E: info@inhandnetworks.com W: www.inhandnetworks.com