


DOB III AC Module D47 230V Series



IApplication







IProduct Description

6W/8W/10W Power Consumption AC 230V Voltage input Module Diameter 47mm LES Diameter 6.3/9.6mm

IFeatures

High color rendering index CRI(Ra)>80/90 Small color tolerance MacAdam < 3 TRIAC dimming compatible Uniform Full dimming High Power Factor > 0.9 Low THDi 30%(Typ) Low EMI **RoHS** compliant No photo-biological hazard: RG1 Percent Flickering <10% SVM < 0.4 CE certification

IBenefits

Module with integrated electronic Enables thin designs of luminaries



Table of Contents

General Information	3
Absolute Maximum Ratings	4
Optical and Electrical Characteristic (TC=25°C)	5
Chromaticity coordinates(T _C =25°C)	7
Mechanical Dimensions	8
Holder Dimensions (Version A)	9
Holder Dimensions (Version B)	10
Characteristic curve	11
Reliability	17
Product Packaging Information	18
Handling with a DOB Series	19
Revision History	22
About Edison Opto	22



General Information

Ordering Code Format

	X1	×	(2-X4	X5		Х	6	X7-	-X8
	Туре	Com	ponent	ent Dimensions		Intema	al code	Ту	pe
5	Module	ELA	Edilex AC	С	Circle	-	-	3T	EMC

Х9-	X10	X11	I-X12	X13	-X14	X15-X16
Volt	tage	Emitte	er Power	Emittir	ng color	Serial Number
23	230V	06	6W	27	2700K	
		08	8W	30	3000K	
		10	10W	40	4000K	



Absolute Maximum Ratings

Parameter	Symbol	Value	Units	Condition
Maximum operation voltage	V_{op}	253	V	-
Power Dissipation	P_d	6.6/8.8/11	W	V _{op} =230V
Operation ambient temperature	T_{op}	-40~+85	°C	V_{op} =230V
Storage temperature	T_{st}	-40~+100	°C	-
Case Temperature	T_{C}	85	°C	V _{op} =230V
Insulation voltage	Viso[RMS]	1.5	KV	-
Tolerance of Surge	V_s	1.5	KV	V _{op} =230V



Optical and Electrical Characteristic (TC=25°C)

Order Code	ССТ		s Flux(lm) 25°C	Efficacy (lm/W)	CRI Ra	LES (mm)	Vac	Watt
Oraci Couc	(K)	Min.	Тур.	Тур.	Min.	Тур.	Тур.	matt
5ELACN3T23062712	2700	500	550	92				
5ELACN3T23063012	3000	510	570	95	80			
5ELACN3T23064012	4000	540	600	100		6.3	220	6
5ELACN3T23062713	2700	440	490	82		6.5	230	6
5ELACN3T23063013	3000	460	510	85	90			
5ELACN3T23064013	4000	485	540	90				

Order Code	ССТ		s Flux(lm) 25°C	Efficacy (lm/W)	CRI Ra	LES (mm)	Vac	Watt
Oraci couc	(K)	Min.	Тур.	Тур.	Min.	Тур.	Тур.	matt
5ELACN3T23082712	2700	660	740	92			230	
5ELACN3T23083012	3000	680	760	95	80			8
5ELACN3T23084012	4000	720	800	100		6.3		
5ELACN3T23082713	2700	590	660	82		6.3		
5ELACN3T23083013	3000	610	680	85	90			
5ELACN3T23084013	4000	650	720	90				

Order Code	ССТ		s Flux(lm) 25°C	Efficacy (lm/W)	CRI Ra	LES (mm)	Vac	Watt
Stati coac	(K)	Min.	Тур.	Тур.	Min.	Тур.	Тур.	
5ELACN3T23102712	2700	1015	1130	113			230	
5ELACN3T23103012	3000	1040	1160	116	80			10
5ELACN3T23104012	4000	1090	1215	122		9.6		
5ELACN3T23102713	2700	910	1010	101		9.6		
5ELACN3T23103013	3000	930	1035	104	90			
5ELACN3T23104013	4000	980	1090	109				



Parameter	Symbol	Min.	Тур.	Max.	Units	Condition
Viewing Angle FWHM	2θ1/2		120		deg	V _{op} =230V
Operation Voltage	V_{op}	207	230	253	V	
		5.4	6	6.6		
Power Dissipation	Pd	7.2	8	8.8	W	V _{op} =230V
		9	10	11		
Operation Frequency	F _{op}		50/60		Hz	V _{op} =230V
Power Factor	PF	0.9	-	-	-	V _{op} =230V
Current THD	ATHD	-	30	-	%	V _{op} =230V
Flicker	-	-	5	10	%	V _{op} =230V
DF	-	0.9	-	-	-	V _{op} =230V

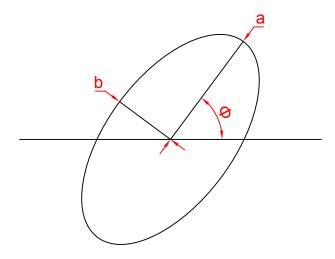
Notes:

- 1. At 230Vac, Ta=25°C.
- 2. Edison Opto Corp. maintains luminous flux $\pm 10\%$, Ra ± 2 tolerance.



Chromaticity coordinates(T_c =25°C)

CIE Chromaticity Diagram



The color ranks have chromaticity ranges within 3-step MacAdam ellipse

ССТ	Steps	Сх	Су	a	b	theta
2700K	3	0.4620	0.4145	0.00810	0.00420	53.42
3000K	3	0.4383	0.4081	0.00834	0.00408	53.13
4000K	3	0.3875	0.3868	0.00939	0.00402	53.43

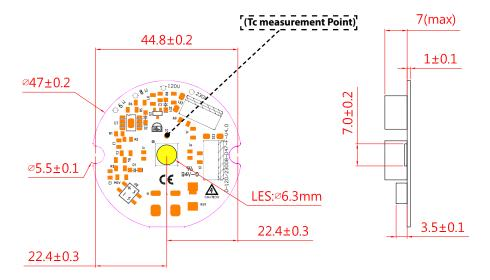
^{*}Tolerance of measurements of the chromaticity Coordinate is ± 0.005



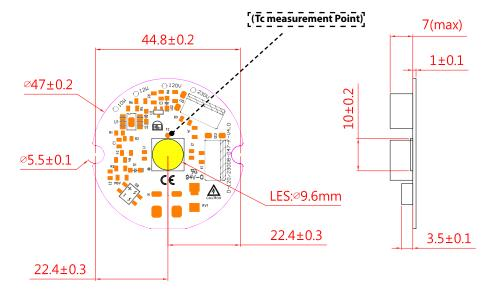
Mechanical Dimensions

Emitter Dimensions

5ELACN3T2306xx1x/5ELACN3T2308xx1x



5ELACN3T2310xx1x



Note: Unit:mm



Holder Dimensions (Version A)

Product description


1. Material: PC

2. Color: White/Black

3.Flame retardant rating: V0

D47-White

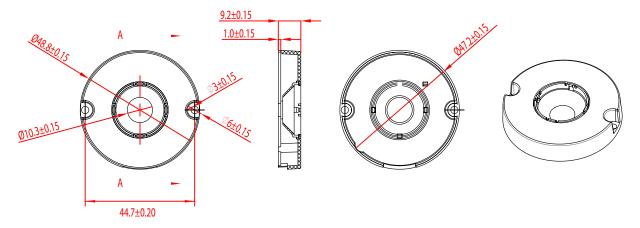
D47-Black



Application Note

- 1. Operating temperature : -40 °C~120 °C
- 2. Apply on DOB D47 Series
- 3. M3 screws with flat head, max. head diameter should be no more than 6mm

Product Dimensions



Ordering Data

Part No	Color	Packaging Bag	Weight per pc.
13CRDAA00115	white	1,500 pcs	0.004kg
13CRDAA00118	black	1,500 pcs	0.004kg



Holder Dimensions (Version B)

Product description

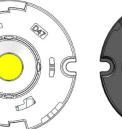
1. Material: PC

2. Color: White/Black

3.Flame retardant rating: V2

D47-White



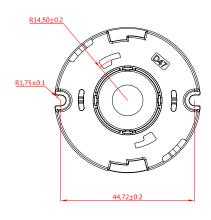


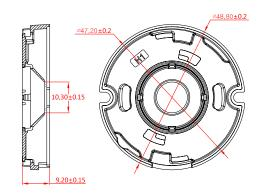


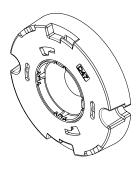
- 1. Operating temperature : -40°C~120°C
- 2. Apply on DOB D47 Series
- 3. M3 screws with flat head, max. head diameter should be no more than 6mm



Product Dimensions







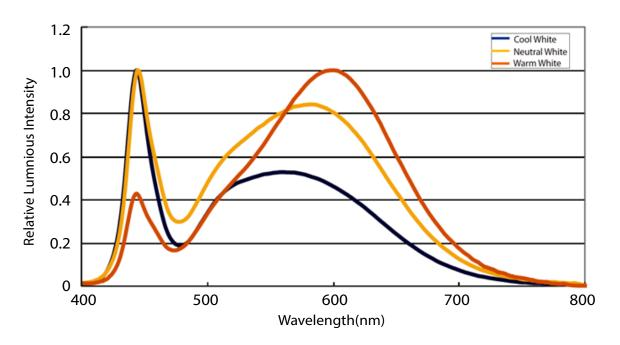
Ordering Data

Part No	Color	Packaging Bag	Weight per pc.
13CRDAA00122	white	1,000 pcs	0.004kg
13CRDAA00123	black	1,000 pcs	0.004kg

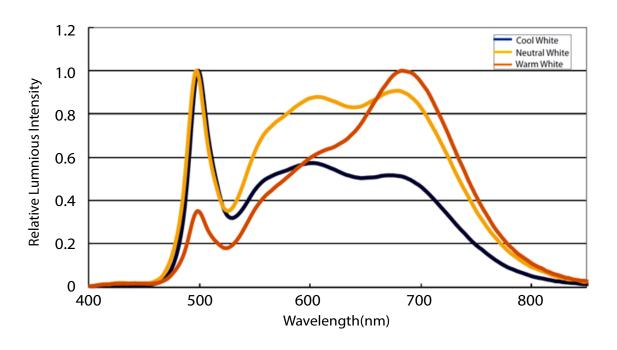


Characteristic curve

Color Spectrum (Tc=25°C,VAC=230V)_Ra 80

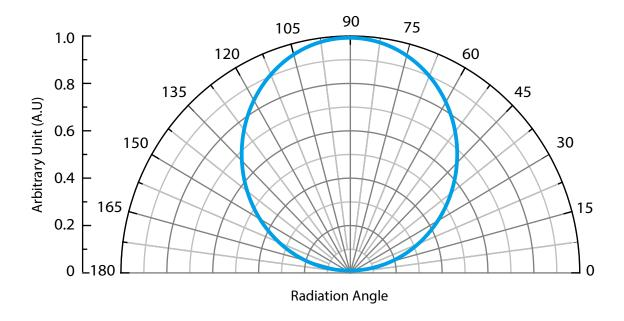


Color Spectrum (Tc=25°C,VAC=230V)_Ra 90



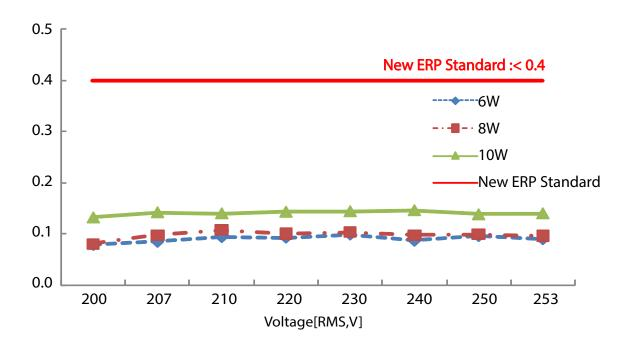


Beam Pattern

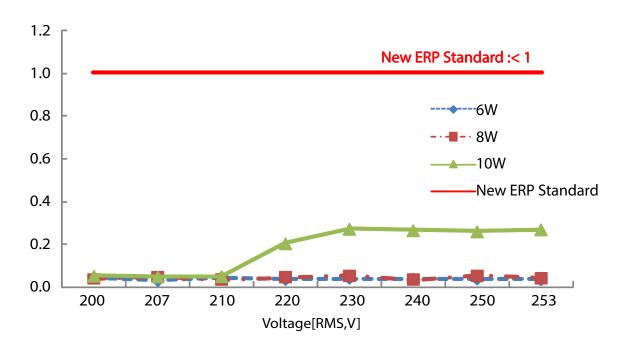




SVM Test (Tc=25°C)

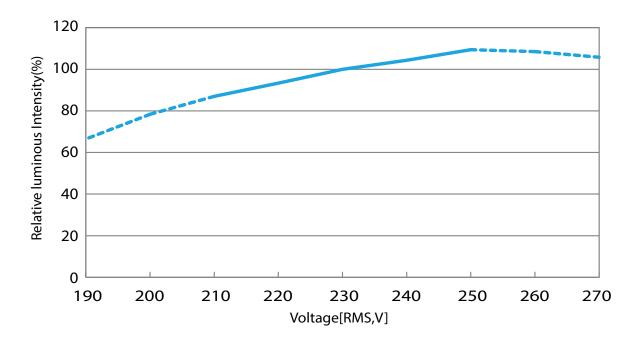


PST Test (Tc=25°C)

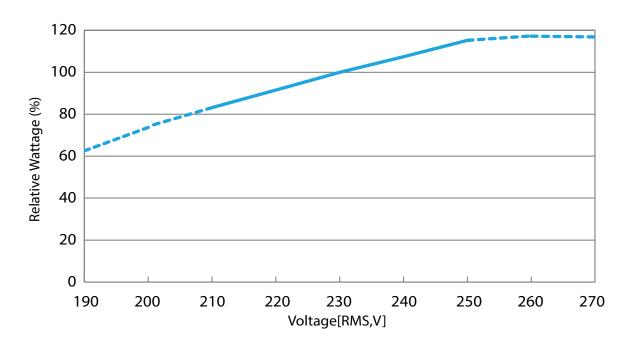




Relative luminous Intensity vs. Voltage (Tc=25°C)

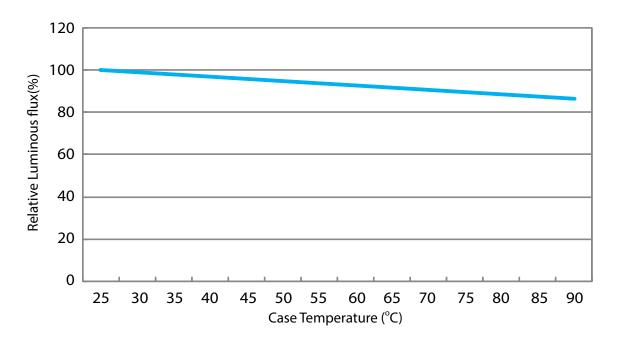


Relative Wattage vs. Voltage (Tc=25°C)

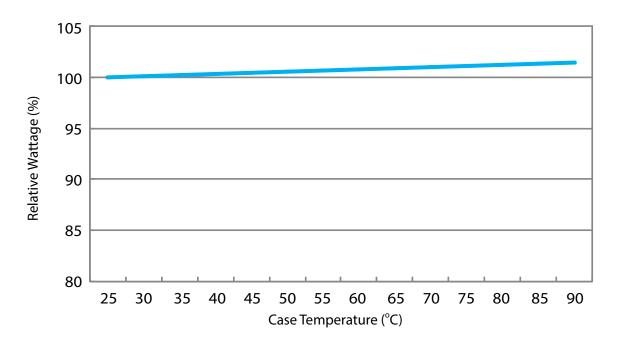




Relative Luminous Intensity vs. Case Temperature

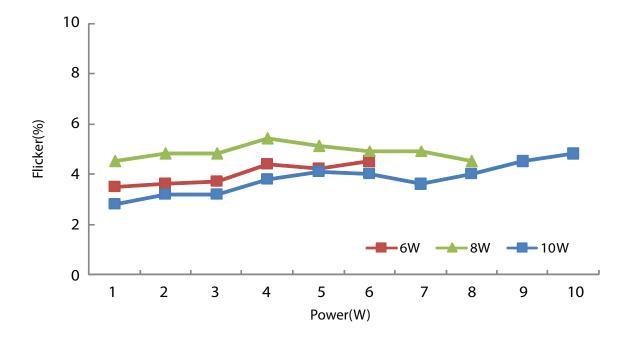


Relative Wattage vs. Case Temperature (VAC=230V)





Flicker Performance (During dimming)





Reliability

NO.	Test Item	Test Condition	Remark
1	Temperature Cycle	-40°C~100°C (30 mins / 30 mins)	100 Cycle
2	Operation Life test	Ta = 25°C	1000 hrs
3	ON/OFF Test	3 sec ON, 3 sec OFF	15K times

Failure Criteria

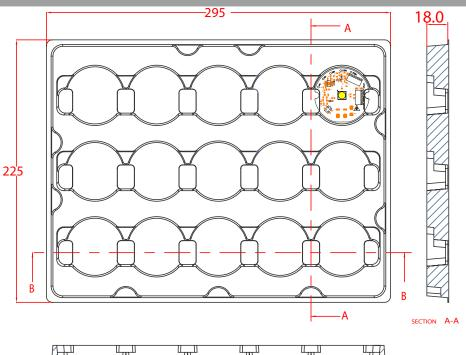
léann	Criteria for Judgment	
ltem	Min.	Max.
Luminous Flux	0.85	
∆ u'v'		0.006
Resistance to Soldering Heat	No dead lamps or visual damage	

Cautions

LED avoids being stored and lighted in the environment containing sulfur. Some matrrials, such as seals, printing ink, enclosure and adhesives, may contain sulfur, avoiding the exposure in acid or halogen environment.

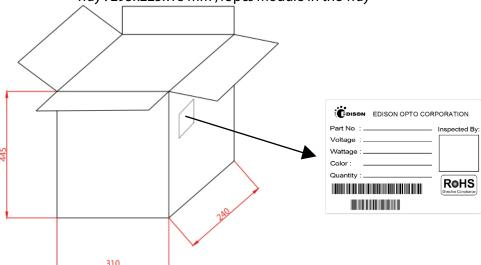


Product Packaging Information





Tray: 295x225x18 mm, 15pcs Module In the Tray



33 Tray in the outer box, 495 pcs Module in the outer box

Part No.	Number of module / Tray	Number of module / Box	Weight
5ELACN3T2306xxxx 5ELACN3T2308xxxx 5ELACN3T2310xxxx	15pcs	495pcs	5.2KG



Handling with a DOB Series

- $\sqrt{}$ Both the light emitting area and white dam over the light emitting area is composed of resin materials. Please avoid the resin area from being pressed, stressed, rubbed, come into contact with sharp metal nail because the function, performance and reliability of this product are negatively impacted.
- √ LED device are combine by many accurate parts which belong to static sensitive device. A human body may aware of the discharge voltage about 2-3KV, which is much larger than an electronic device may bear. Therefore, to keep the LED operation environment away from static and lower the exits static become an important issue in a LED manufacture.
 - 1. Anti-Static Steps All the staffs who has the possibility to contact with the LED components should follow the instructions to eliminate the static:
 - Put on the hand or finger gloves before touch a LED device. (Do not use a nylon or rubber Glove)
 - Do not do any actions that may generate the static in the protection area. Such as wipe hands or foot, put on/off the clothes.
 - Avoid any movement that may cause static damages. When remove a component from the package, please be slow and gentle.
 - Do not touch the metal part of a LED component.



- 2. Environmental anti-static protection
 - Use an anti-static floor and make earth. Materials such as plastic or rubber contain carbon or conductive polyester is recommended.
 - LEDs should be operated on the desk which is laid by the static discharge material.
 - Protection area with a temperature at 22±5°C and a relative humidity at 70±10%RH are recommended.
 - Layout an appropriate earth system. All the equipment should earth isolated into the ground or pillar.
 - All soldering and testing equipment should also provide earth ability.
 - Prevent the accumulation and the fractions between stuffs.



- 3. Anti-Static steps for package, transportation and storage.
 - Package: All the bags must have the ability of anti-static. Do not use any nylon bag, normal plastic bag or polyester bag for package. Do not open the bag if a LED is not ready to be handling. Open the bag at the protection area and put in a conductive case.
 - Transportation: The cart should install the conductive wheels. Avoid the mechanical vibration and impacts.
 - Storage: Be attention of the temperature and the relative humidity under the suggest condition.

√ Thermal Management

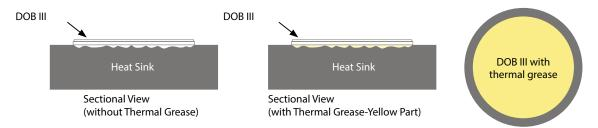
About 80% of input power of a LED transform into heat. A high temperature operation condition always easily causes the LEDs to decrease of flux and the life decay of LED dies. The highest operation temperature of a component is able to be found in its datasheet which is indicated as T_I.

The power dissipation ability, the ambient temperature between the LED junction, environment, thermal path and its thermal resistance are the mean parameters which affect the performance of a LED device. Therefore, the limitation of the junction temperature has become an important issue when designing a LED product.

For LEDs, choose an appropriate operation environment and conduct the heat to the air after light on LEDs may maintain the better performance and lifetime. Four major thermal path are:

- (1) From heat source (component) to heat sink. (By conduction)
- (2) Conduction from within the heat sink to its surface. (By conduction)
- (3) Transfer from the surface to the surrounding air. (By convection)
- (4) Emit heat from the heat sink surface. (By Radiation)

Path(1): The contact surface of the component and heat sink are not perfectly flat, they are not able to meet each other completely. Air between these two materials will result high thermal resistance and reduce the effect of heat transfer. To enhance the ability of thermal conduction, one common method is applying thermal grease between the two interfaces and use the screws to enforce the adhesion between two surface.



Recommended thermal Grease Parameters

Characteristics	Value	Unit
Thermal Conductivity (K)	>3.0	W/m*K
Thickness	≤0.1	mm



- $\sqrt{}$ DO NOT touch any of the circuit board, components or terminals with body or metal while circuit is active.
- $\sqrt{\text{DO NOT}}$ add or change wires while circuit is active.
- $\sqrt{\text{DO NOT}}$ make any modification on module.
- $\sqrt{\ }$ DO NOT use together with the materials containing sulfur.
- $\sqrt{ }$ DO NOT exceed the values given in this specification
- $\sqrt{}$ Keep cautions not to apply higher voltage above the maximum rating. Otherwise damage may occur. Pay attention not to exceed the maximum operation temperature of the Tc Point when the modules are used in an enclosed environment.
- $\sqrt{\ }$ DO NOT use adhesives to attach the LED that outgas organic vapor.
- $\sqrt{}$ DO NOT directly make the HI-POT test over 750V on the module.
- $\sqrt{\ }$ DO NOT separately connection L and N terminal when the power source turn on
- $\sqrt{}$ DO NOT wear any conductive accessories (such as jewelry) which could accidentally get an electric shock.
- $\sqrt{}$ DO NOT press the product; even a slight pressure may damage the product. The environments such as high temperatures, high humidity or direct expose to sunlight should be avoided since the product is sensitive to these conditions
- $\sqrt{\text{DOB AC Module uses integrated circuit (IC)}}$ which can be damaged when exposed to static electricity. Please operate with antistatic device. Do not touch the product unless ESD protection is used. DOB AC Module can't be installed in end product unless the ESD protection is used
- $\sqrt{}$ DO NOT assemble in conditions of high moisture and/or oxidizing gas such as CI, H2S, NH3, SO2, NOX, etc. Damage by corrosion will not be allowed as defect claim.
- $\sqrt{\ }$ LED Module is recommended for Indoor use only. Longtime exposure to sunlight or UV can cause the lens to discolor.
- $\sqrt{}$ Please note that BOB AC Module products are driven by high voltage, therefore when operating DOB AC Modules should be very cautious
- $\sqrt{}$ Faults, lightning, or fast switch may cause voltage surge which surpasses the normal value
- $\sqrt{}$ The failure of internal component may cause excessive voltages
- √ Storage Precautions:
 - (1) The devices should be stored in the anti-static bag.
 - (2) If the anti-static bag has been opened, please make sure to reseal the bag to avoid air and moisture infiltrate in the bag.



Revision History

Versions	Description	Release Date
1	Establish a Datasheet	2020/11/16
2	Revise Features Information Add 10W Luminous Flux Characteristic Add Holder Dimensions Information Revise the Characteristic curve Add Product Packaging Information Revise Recommended thermal Grease Parameters	2021/04/13
3	Revise characteristic curve	2021/06/23
4	Revise actual picture and Mechanical Dimensions	2022/03/07
5	Revise actual picture and Mechanical Dimensions	2022/04/19

About Edison Opto

Edison Opto is a leading manufacturer of high power LED and a solution provider experienced in LDMS. LDMS is an integrated program derived from the four essential technologies in LED lighting applications- Thermal Management, Electrical Scheme, Mechanical Refinement, Optical Optimization, to provide customer with various LED components and modules. More Information about the company and our products can be found at www.edison-opto.com

Copyright©2022 Edison Opto. All rights reserved. No part of publication may be reproduced or transmitted in any form or by any means, electronic or mechanical, including photo copy, recording or any other information storage and retrieval system, without prior permission in writing from the publisher. The information in this publication are subject to change without notice.

www.edison-opto.com

For general assistance please contact: service@edison-opto.com.tw

For technical assistance please contact: LED.Detective@edison-opto.com.tw